# 2023 Annual WATER QUALITY REPORT

Fort Leonard Wood PWS ID: M03079500

QUALITY. ONE MORE WAY WE KEEP LIFE FLOWING.



### What is a **Consumer Confidence Report (CCR)**

Each year, American Water Fort Leonard Wood, operated by American Water Military Services, produces a Water Quality Report. For more information about this report, please contact American Water Fort Leonard Wood at 573-586-4181

Once again, we proudly present our Annual Water Quality Report, also referred to as a Consumer Confidence Report (CCR). CCRs let consumers know what contaminants, if any, were detected in their drinking water as well as related potential health effects. CCRs also include details about where your water comes from and how it is treated. Additionally, they educate customers on what it takes to deliver safe drinking water and highlight the need to protect drinking water sources.

### **TABLE OF CONTENTS**

What is a Consumer Confidence Report	2
Presidents Message	3
About Your Drinking Water Supply	4-5
What are the Sources of Contaminants?	6
Protecting Your Drinking Water Supply	7
About Lead	8
<ul> <li>Important Information About Your Water</li> <li>Chloramines</li> <li>Fluoride</li> <li>Cryptosporidium</li> <li>Nitrates</li> <li>PFAS</li> </ul>	9-10
Water Quality Results	11
Definitions of Terms Used in Document	12
Water Quality Results: Detailed Charts	13-17
Tested for, But Not Detected	18
About Us	19
Contact Us	20

### A message from American Water- Military Services Group's President



#### **Sean Wheatley**

President, American Water – Military Services Group American Water's Military Services Group owns and operates water and wastewater utilities under the Utilities Privatization program and proudly provides water and wastewater services to military communities around the country, including yours. Our Company's Vision – "We Keep Life Flowing" drives everything we do for you, our customers. To reinforce our vision and maintain your trust, it's important that we share with you information about our commitment to providing high-quality water service.

I am pleased to provide you with the 2023 Annual Water Quality Report with detailed information about the source and quality of your drinking water. We have prepared this report using the data from water quality testing conducted for your local water system from January through December 2023.

With equal importance, we place a strong focus on acting as stewards of our environment. In all the communities we serve, we work closely with the local directorates of public works, civil engineering squadrons, local environmental departments, and state regulatory agencies to protect environmental quality, educate customers on how to use water wisely, and ensure the high quality of your drinking water every day.

At American Water, our values – safety, trust, environmental leadership, teamwork, and high performance – mean more than simply making water available "on-demand". It means every employee working to deliver a key resource for public health, fire protection, mission assurance, the economy, and the overall quality of life we all enjoy. For more information or for additional copies of this report, visit us online at www.amwater.com.

> Sean Wheatley Military Services Group American Water



### ATTENTION: Landlords and Apartment Owners

Please share a copy of this notice with your tenants. It includes important information about their drinking water quality.

# About Your Drinking Water Supply



### WHERE YOUR WATER COMES FROM

The raw drinking water supply is Surface Water from the Big Piney River & (9) groundwater wells (Ozark Aquifer) located on Fort Leonard Wood. The Ozark aquifer is the thickest and most extensive aquifer within the Ozark Plateaus aquifer system. The surface and groundwater sources provides service to approximately 34,000 customers at Fort Leonard Wood. The Military Post is located in Pulaski County, Missouri. The Average amount of water Supplied to customers daily is 2.6 million gallons. Fort Leonard Wood's water distribution system consists of 5 elevated storage tanks and one ground storage tank with a total capacity of 5 million gallons of water. Learn more about local waterways at https://mywaterway.epa.gov/

**Disinfection treatment:** Current treatment processes include UV, chlorination and fluoridation. Throughout the process, dedicated plant operations and water quality staff continuously monitor and control these treatment processes to assure you, our customers, superior quality water.



### QUICK FACTS ABOUT THE FORT LEONARD WOOD WATER SYSTEM

**Communities** served: Fort Leonard Wood, MO

**Water source:** The Big Piney River and 9 ground source water wells.

Average amount of water supplied to customers on a daily basis: 2.6 million gallons/day

### About Your Drinking Water Supply

#### NOTICE OF SOURCE WATER ASSESSMENT (SWA)

In compliance with the Missouri Department of Natural Resources (MODNR), Fort Leonard Wood – American Water has developed a Source Water Assessment plan that will assist in protecting our water sources. A copy of the report is available in our office for review during normal business hours, or you may purchase a copy upon request for a nominal reproduction fee. Please help us make this effort worthwhile by protecting our source water. Carefully follow instructions on pesticides and herbicides you use for your lawn and garden, and properly dispose of household chemicals, paints and waste oil.

- known contaminant plumes;
- historic waste dumps/landfills
- high-density housing
- · apartments and condominiums
- home manufacturing
- parks
- parking lots/malls
- office buildings/complexes
- schools
- medical/dental/veterinary offices/clinics
- low- and high-density septic systems
- sewer collection systems; waste transfer/recycling station
- wastewater treatment plants
- · fertilizer, pesticide/ herbicide application
- irrigated/non-irrigated crops
- golf courses
- automobile repair shops and gas stations
- fleet/truck/bus terminals
- utility station maintenance areas
- motor pools
- historic gas stations
- machine shops
- electrical/electronic manufacturing
- chemical/petroleum processing/storage
- metal plating/finishing/fabricating
- plastics/synthetics producers
- photo processing/printing
- chemical/petroleum pipelines
- food processing
- construction/demolition staging areas
- appliance/electronic repair

- hotels and motels
  - agricultural/irrigation wells
- oil, gas, geothermal wells
- water supply wells
- monitoring/test wells
- injection wells/dry wells/sumps
- research laboratories
- hospitals
- contractor or government agency equipment storage yards
- hardware/lumber/parts stores
- historic and active mining operations
- boat services/repair/refinishing
- sand/gravel mining
- wood/pulp/paper processing and mills
- underground storage tanks (decommissioned inactive tanks), upgraded/registered-active tanks, non-regulated tanks, and not yet upgraded or registered tanks.



#### SPECIAL HEALTH INFORMATION

Some people may be more vulnerable to contaminants in drinking water than the general population. Immuno-compromised persons such as persons with cancer undergoing chemotherapy, persons who have undergone organ transplants, people with HIV/AIDS or other immune system disorders, some elderly, and infants can be particularly at risk from infections. These people should seek advice about drinking water from their health care providers. EPA/Centers for Disease Control and Prevention (CDC) guidelines on appropriate means to lessen the risk of infection by Cryptosporidium and other microbial contaminants are available from the Safe Drinking Water Hotline (800-426-4791).

### What are the **Sources of Contaminants**?

To provide tap water that is safe to drink, EPA prescribes regulations which limit the amount of certain contaminants in water provided by public water systems. U.S. Food and Drug Administration (FDA) regulations establish limits for contaminants in bottled water which must provide the same protection for public health.

Drinking water, including bottled water, may reasonably be expected to contain at least small amounts of some contaminants. The presence of contaminants does not necessarily indicate that water poses a health risk. More information about contaminants and potential health effects can be obtained by calling the Environmental Protection Agency's Safe Drinking Water Hotline (800-426-4791).

The sources of drinking water (both tap water and bottled water) include rivers, lakes, streams, ponds, reservoirs, springs, aquifers and/or groundwater. As water travels over the surface of the land or through the ground, it dissolves naturally-occurring minerals and, in some cases, radioactive material, and can pick up substances resulting from the presence of animals or from human activity.

### CONTAMINANTS THAT MAY BE PRESENT IN SOURCE WATER INCLUDE:

Microbial Contaminants	such as viruses and bacteria, which may come from sewage treatment plants, septic systems, agricultural livestock operations, and wildlife.
Inorganic Contaminants	such as salts and metals, which can be naturally occurring or may result from urban storm water runoff, industrial or domestic wastewater discharges, oil and gas production, mining, or farming.
Pesticides and Herbicides	which may come from a variety of sources, such as agriculture, urban storm water runoff, and residential uses.
Organic Chemical Contaminants	including synthetic and volatile organic chemicals, which are by-products of industrial processes and petroleum production, and may also, come from gas stations, urban storm water runoff, and septic systems.
Radioactive Contaminants	which can be naturally occurring or may be the result of oil and gas production and mining activities.



# Protecting Your Drinking Water Supply

Protecting drinking water at its source is an important part of the process to treat and deliver high quality water. It takes a community effort to protect our shared water resources. This includes utilities, businesses, residents, government agencies and organizations. Everyone who lives, works, and plays in the area has a role and stake in clean water supplies.

### WHAT CAN YOU DO?

Quality drinking water starts upstream. Everyone can help maintain and improve drinking water supplies through the following actions:

- Properly dispose of pharmaceuticals, household chemicals, oils and paints.
   Materials can impact water ways if poured down the drain, flushed down the toilet, or dumped on the ground.
- Check for leaks from automobiles and heating fuel tanks. Clean up any spills using an absorbent material like cat litter. Sweep up the material and put it in a sealed bag in the trash.
- Clean up after your pets and limit the use of fertilizers and pesticides.
- Take part in watershed activities.

Report any spills, illegal dumping or suspicious activity to Fort Leonard Wood American Water Military Services at 573-586-4181.

#### FOR MORE INFORMATION

To learn more about your water supply and local activities, visit us online at www.amwater.com

### WHAT ARE WE DOING?

Our priority is to provide reliable, quality drinking water service for customers. The source of supply is an important part of that mission. We work to understand and reduce potential risks to your drinking water supply. We have developed a Source Water Protection Plan under the Missouri Department of Natural Resources (MODNR). This is a voluntary program to identify and address potential threats to drinking water supplies. Stakeholder involvement is an important part of the program. We partner with DEP to host annual meetings to review progress on the plan with stakeholders. We also welcome input on the plan or local water supplies through our online feedback form.

Here are a few of the efforts underway to protect our shared water resources:



**Community Involvement:** We have a proactive public outreach program to help spread the word and get people involved. This includes school education, contests, and other community activities.

**Environmental Grant Program:** Each year, we fund projects that improve water resources in our local communities.

Pharmaceutical Collection: We sponsor drop box locations across the Commonwealth for residents to safely diapose of unwanted drugs for free. This

dispose of unwanted drugs for free. This helps keep pharmaceutical products from entering water supplies.

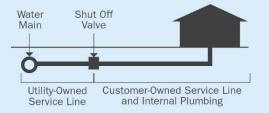
#### Protect Our Watersheds Art Contest:

Open to fourth, fifth and sixth graders, the contest encourages students to use their artistic skills to express the importance of protecting our water resources.

### About Lead

If present, elevated levels of lead can cause serious health problems, especially for pregnant women and young children. Lead in drinking water is primarily from materials and components associated with service lines and home plumbing. American Water is responsible for providing high quality drinking water, but cannot control the variety of materials used in plumbing components. When your water has been sitting for several hours, you can minimize the potential for lead exposure by flushing your tap for 30 seconds to 2 minutes before using water for drinking or cooking. If you are concerned about lead in your water, you may wish to have your water tested. Information on lead in drinking water, testing methods, and steps you can take to minimize exposure is available from the Safe Drinking Water Hotline or at http://www.epa.gov/ safewater/lead.

### UTILITY-OWNED VS. CUSTOMER-OWNED PORTION OF THE SERVICE LINE



Please note: This diagram is a generic representation. Variations may apply.

# The most common source of lead in tap water is from the customer's plumbing and their service line.

Our water mains are not made of lead; however, the water service line that carries the water from the water main in the street to your home could be. Homeowners' service lines may be made of lead, copper, galvanized steel or plastic. You can assess your service line material where it enters your home, typically in your basement, crawl space or garage, near the inlet valve.

### **MINIMIZING YOUR POTENTIAL EXPOSURE**

You cannot see, smell or taste lead, and boiling water will not remove lead. Here are steps you can take to reduce your potential exposure if lead exists in your home plumbing.

#### **CHECK YOUR PLUMBING AND SERVICE LINE**

If you live in an older home, consider having a licensed plumber check your plumbing for lead. If your service line is made of lead, and you're planning to replace it, be sure to contact us at 1-573-586-4181.

- **1. Flush your taps.** The longer the water lies dormant in your home's plumbing, the more lead it might contain. If the water in your faucet has gone unused for more than six hours, flush the tap with cold water for 30 seconds to two minutes before drinking or using it to cook. To conserve water, catch the running water and use it to water your plants.
- 2. Use cold water for drinking and cooking. Hot water has the potential to contain more lead than cold water. If hot water is needed for cooking, heat cold water on the stove or in the microwave.
- 3. Routinely remove and clean all faucet aerators.
- 4. Look for the "Lead Free" label when replacing or installing plumbing fixtures.
- **5.** Follow manufacturer's instructions for replacing water filters in household appliances, such as refrigerators and ice makers, as well as home water treatment units and pitchers. Look for NSF 53 certified filters.
- É

**P**b

5. Flush after plumbing changes. Changes to your service line, meter, or interior plumbing may result in sediment, possibly containing lead, in your water supply. Remove the strainers from each faucet and run the water for 3 to 5 minutes.

## Important Information About **Drinking Water**

### FLUORIDE

Fluoride is a naturally occurring substance. It can be present in drinking water from two sources:

- **1. By nature** when groundwater comes into contact with fluoride-containing minerals naturally present in the earth; or
- 2. By a water purveyor through addition of fluoride to the water they are providing in the distribution system.

The Fort Leonard Wood System has naturally-occurring Fluoride in the groundwater and injects fluoride as part of the Treatment process at the Water Treatment plant. The Fluoride residual leaving the treatment plant is adjusted to achieve an optimal Fluoride level of 0.7 parts per million (ppm). The Range of Fluoride in Fort Leonard Wood's water was 0 ppm to 0.74 ppm in 2022.

If you have any questions on fluoride, please call American Water's Customer Service Center at 334-503-1761

### NITRATES

Nitrate in drinking water at levels above 10 ppm is a health risk for infants of less than six months of age. High nitrate levels in drinking water can cause blue baby syndrome. Nitrate levels may rise quickly for short periods of time because of rainfall or agricultural activity. If you are caring for an infant you should ask advice from your health care provider.

### CRYPTOSPORIDIUM

Cryptosporidium is a microbial pathogen found in surface water throughout the U.S. Although filtration removes Cryptosporidium, the most commonly-used filtration methods cannot guarantee 100 percent removal. Our monitoring indicates the presence of these organisms in our source water and/or finished water. Current test methods do not allow us to determine if the organisms are dead or if they are capable of causing disease. Ingestion of Cryptosporidium may cause cryptosporidiosis, an abdominal infection. Symptoms of infection include nausea, diarrhea, and abdominal cramps. Most healthy individuals can overcome the disease within a few weeks. However, immuno-compromised people, infants and small children, and the elderly are at greater risk of developing life-threatening illness. We encourage immuno-compromised individuals to consult their doctor regarding appropriate precautions to take to avoid infection. Cryptosporidium must be ingested to

cause disease, and it may be spread through means other than drinking water.



### Important Information About **Drinking Water**

#### **PFAS**

Per- and polyfluoroalkyl substances (PFAS) are manufactured chemicals used in many household products including nonstick cookware (e.g., Teflon<sup>™</sup>), stain repellants (e.g., Scotchgard<sup>™</sup>), and waterproofing (e.g., GORE-TEX<sup>™</sup>). They are also used in industrial applications such as in firefighting foams and electronics production. There are thousands of PFAS chemicals, and they persist in the environment. Two well-known PFAS chemicals are perfluorooctanoic acid (PFOA) and perfluorooctane sulfonic acid (PFOS). These were phased out of production in the United States and replaced by hexafluoropropylene oxide-dimer acid (commonly known as GenX), perfluorobutane sulfonic acid (PFBS) and others.

American Water - Ft Leonard Wood has performed voluntary sampling to better understand occurrence of certain PFAS in drinking water sources. This sampling allows us to be better prepared as U.S. EPA is currently developing drinking water standards for six PFAS chemicals – PFOA (4ppt), PFOS (4ppt) and GenX, PFBS, PFNA, and PFHxS as a group using a Hazard Index of 1. For more information on the proposed PFAS drinking water standards, please visit https://www.epa.gov/pfas.

Additionally, in 2024, we will be checking our drinking water for 29 PFAS chemicals through our participation in the U.S. EPA Unregulated Contaminant Monitoring Rule program, or UCMR. Through the UCMR program, water systems collect data on a group of contaminants that are currently not regulated in drinking water at the federal level. U.S. EPA uses this information when deciding if it needs to create new drinking water limits.

The science and regulation of PFAS and other contaminants is always evolving, and American Water strives to be a leader in research and development. PFAS contamination is one of the most rapidly changing areas in the drinking water field. We have invested in our own independent research, as well as engaging with other experts in the field to understand PFAS occurrence in the environment. We are also actively assessing treatment technologies that can effectively remove PFAS from drinking water, because we believe that investment in research is critically important to addressing this issue.

American Water has a history of leading research to understand contaminants that can make their way through the environment. Our dedicated scientists work with leaders in the water community to develop methods to detect, sample, measure and address these contaminants. Because investment in research is critical to address PFAS, American Water actively assesses treatment technologies that can effectively remove PFAS from drinking water.

> Lauren A. Weinrich, Ph.D. Principal Scientist



# Water Quality **Results**

### WATER QUALITY STATEMENT

We are pleased to report that during calendar year 2023, the results of testing of your drinking water complied with all state and federal drinking water requirements.

For your information, we have compiled a list in the table below showing the testing of your drinking water during 2023. The Missouri Department of Natural Resources (MODNR), allows us to monitor for some contaminants less than once per year because the concentration of the contaminants does not change frequently. Some of our data, though representative, are more than one year old.

### Definitions of Terms Used in This Report

Action Level (AL): The concentration of a contaminant, which, if exceeded, triggers treatment or other requirements, that a water system must follow.

**LRAA:** Locational Running Annual Average

#### Maximum Contaminant Level (MCL):

The highest level of a contaminant that is allowed in drinking water. MCLs are set as close to the MCLGs as feasible using the best available treatment technology. Secondary MCLs (SMCL) are set to protect the odor, taste, and appearance of drinking water.

Maximum Contaminant Level Goal (MCLG): The level of a contaminant in drinking water below which there is no known or expected risk to health. MCLGs allow for a margin of safety.

Maximum Residual Disinfectant Level (MRDL): The highest level of disinfectant allowed in drinking water. There is convincing evidence that addition of a disinfectant is necessary for control of microbial contaminants.

Maximum Residual Disinfectant Level Goal (MRDLG): The level of a drinking water disinfectant below which there is no known or expected risk to health. MRDLGs do not reflect the benefits of the use of disinfectants to control microbial contaminants.

MFL: Million fibers per liter.

micromhos per centimeter (µmhos/ cm): A measure of electrical conductance.

**NA:** Not applicable

**N/A:** No data available

ND: Not detected

**Nephelometric Turbidity Units (NTU):** Measurement of the clarity, or turbidity, of the water.

**pH:** A measurement of acidity, 7.0 being neutral.

**picocuries per liter (pCi/L):** Measurement of the natural rate of disintegration of radioactive contaminants in water (also beta particles).

**parts per billion (ppb):** One part substance per billion parts water, or micrograms per liter.

**parts per million (ppm):** One part substance per million parts water, or milligrams per liter. **parts per trillion (ppt):** One part substance per trillion parts water, or nanograms per liter.

**Primary Drinking Water Standard** (**PDWS**): MCLs for contaminants that affect health along with their monitoring and reporting requirements and water treatment requirements.

RAA: Running Annual Average

**Secondary Maximum Contaminant Level (SMCL):** Secondary MCLs are set to protect the odor, taste, and appearance of drinking water.

TON: Threshold Odor Number

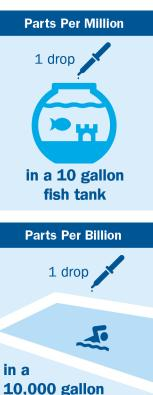
**Total Dissolved Solids (TDS):** An overall indicator of the amount of minerals in water.

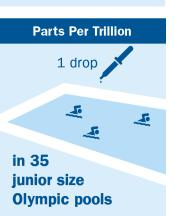
**Treatment Technique (TT):** A required process intended to reduce the level of a contaminant in drinking water.

**Variances and Exemptions:** State or EPA permission not to meet an MCL or utilize a treatment technique under certain conditions.

%: Percent

#### MEASUREMENTS





swimming pool

# Water Quality Results

American Water Military Service Group – Fort Leonard Wood conducts extensive monitoring to determine if your water meets all water quality standards. The detections of our monitoring are reported in the following tables. While most monitoring was conducted in 2023, certain substances are monitored less than once per year because the levels do not change frequently. For help with interpreting the tables below, see the "Definition of Terms Used in This Report" on the previous page.

### HOW TO READ THIS TABLE (FROM LEFT TO RIGHT)

- Starting with Substance (with units), read across.
- Year Sampled is usually in 2023, but may be a prior year.
- A Yes under Compliance Achieved means the amount of the substance met government requirements.
- MCLG/MRDLG is the goal level for that substance (this may be lower than what is allowed).
- MCL/MRDL/TT/Action Level shows the highest level of substance (contaminant) allowed.
- · Highest, Lowest or Average Compliance Result represents the measured amount detected.
- Range tells the highest and lowest amounts measured.
- Typical Source tells where the substance usually originates.

Some unregulated substances are measured, but maximum contaminant levels have not been established by the government. These contaminants are shown for your information.

#### NOTE: Regulated contaminants not listed in this table were not found in the treated water supply.

LEAD AND COPPER MONITORING PROGRAM - At least 30 tap water samples collected at customers' taps every 3 years										
Substance (with units)	Year Sampled	Compliance Achieved	MCLG	Action Level (AL)	90 <sup>th</sup> Percentile	No. of Premises Sampled	Homes Above Action Level	Typical Source		
Lead (ppb)	2021	Yes	0	15	2.74	30	0	Corrosion of household plumbing systems.		
Copper (ppm)	2021	Yes	1.3	1.3	0.0555	30	0	Corrosion of household plumbing systems.		

#### REVISED TOTAL COLIFORM RULE - At least 20 samples collected each month in the distribution system

Substance (with units)	Year Sampled	Compliance Achieved	MCLG	MCL	Highest Percentage <mark>OR</mark> Highest No. of Samples	Typical Source	
Total Coliform <sup>1</sup>	2023	Yes	0	TT = No more than 1 positive monthly sample	0 %	Naturally present in the environment.	
E. Coli <sup>2</sup>	2023	Yes	0	TT = No confirmed samples	0	Human and animal fecal waste.	

NOTE: Coliforms are bacteria that are naturally present in the environment and are used as an indicator of the general bacteriological quality of the water. We are reporting the highest percentage of positive samples / highest number of positive samples in any month.

<sup>1</sup>The Treatment Technique for Total Coliforms requires that if the maximum percentage OR number of total coliform positive samples are exceeded a system assessment must be conducted, any sanitary defects identified, and corrective actions completed. Additional Level 1 Assessments or Level 2 Assessments are required depending on the circumstances.

<sup>2</sup> The Treatment Technique for E.Coli requires that for any total coliform positive routine sample with one or more total coliform positive check samples and an E.Coli positive result for any of the samples a Level 2 Assessment must be conducted, any sanitary defects identified, and corrective actions completed. The E.Coli MCL is exceeded if routine and repeat samples are total coliform-positive routine samples and either is E.,Coli positive, or the system fails to take repeat samples following an E.Coli positive routine sample, or the system fails to analyze total coliform-positive repeat samples for E.Coli.

DISINFECTION BYPRODUCTS - Collected in the Distribution System											
Substance (with units)Year SampledCompliance AchievedMCLGMCLHighest Compliance ResultRange DetectedTypical Source											
Total Trihalomethanes (TTHMs) (ppb)	2023	Yes	NA	80	38	1.71-49.6	By-product of drinking water disinfection.				
Haloacetic Acids (HAAs) (ppb)	2023	Yes	NA	60	20	ND-24.4	By-product of drinking water disinfection.				

NOTE: Compliance is based on the running annual average at each location. The Highest Compliance Result reflects the highest average at any location and the Range Detected reflects all samples from this year used to calculate the running annual average.

DISINFECTANTS - Collected in the Distribution System										
Substance (with units)	Year Sampled	Compliance Achieved	MCLG	Highest Compliance Result	Range Detected	Typical Source				
Chlorine (ppm) (Distribution System)	2023	Yes	MRDLG = 4	4.0	1.64 <sup>1</sup> 0.74 <sup>2</sup>	0.74 to 1.94	Water additive used to control microbes.			

1 - Data represents the highest monthly average of chlorine residuals measured throughout our distribution system.

2 - Data represents the lowest residual sample taken from the distribution system.

Turbidity- Collected at the Water Treatment Plant										
Substance (with units)Year SampledMonths OccurredMCLGMCLHighest Compliance ResultCompliance AchievedTypical Source										
NTU (Nephelometric Turbidity Unit)	2023	12	0.3 NTU	0.3 NTU	0.13 NTU	Yes	Soil Runoff			

	TREATMENT BYPRODUCTS PRECURSOR REMOVAL - Collected at the Treatment Plant										
Substance (with units)	Year Sampled	Compliance Achieved	MCLG	MCL	Highest Value	Range of Sample Results	Number of Quarters Out of Compliance	Typical Source			
Total Organic Carbon (TOC)	2023	Yes	NA	ΤΤ	0.87	0.63-0.87	0	Naturally present in the environment.			

Add note here and change to black if needed.

	REGULATED SUBSTANCES - Collected from wells and Treatment Plant											
Substance (with units)	Year Sampled	Compliance Achieved	MCLG	MCL	Highest Compliance Result	Range Detected	Typical Source					
Barium (ppm)	2023	Yes	2.0	2.0	0.153	0.0219 - 0.153	Discharge of drilling wastes; discharge from metal refineries; erosion of natural deposits.					
Fluoride (ppm) (Treatment plant only)	2023	Yes	4.0	4.0	0.7	ND - 0.7	Erosion of natural deposits. Water additive which promotes strong teeth. Discharge from factories.					
Nitrate-Nitrite (ppm)	2023	Yes	10	10	3.409	ND - 3.409	Runoff from fertilizer use; industrial or domestic wastewater discharges; erosion of natural deposits.					
Xylenes Total (ppm)	2023	Yes	10	10	0.00865	ND - 0.00865	Discharge from petroleum factories, Discharge from chemical factories					
Ethylbenzene (ppb)	2023	Yes	700	700	1.4	ND - 1.4	Discharge from petroleum refineries					

OTHER SUBSTAN	OTHER SUBSTANCES OF INTEREST - Collected from wells and Treatment Plant										
Substance (with units)	Year Sampled	Compliance Achieved	MCLG	SMCL	Highest Result	Comments					
Aluminum (ppm)	2023	NA	NA	0.05	0.0145	1					
Chloride (ppm)	2023	NA	NA	250	16.5	1					
Iron (ppm)	2023	NA	NA	0.272	0.3	1					
Manganese (ppm)	2023	NA	NA	0.05	0.00165	1					
Nickel (ppm)	2023	NA	NA	0.1	0.00669	1					
O-Xylene (ppm)	2023	NA	NA	0.1	0.00276	1					
pH (standard units)	2023	NA	NA	10	7.93	1					
TDS (ppm)	2023	NA	NA	500	328	1					
Sulfate (ppm)	2023	NA	NA	250	26	1					
Zinc (ppm)	2023	NA	NA	5	1.28	1					

1 - Substances with Secondary MCLs do not have MCLGs and are not legally enforceable; these limits are primarily established to address aesthetic concerns.

2 - For healthy individuals the sodium intake from water is not important because a much greater intake of sodium takes place from salt in the diet. However, sodium levels above the recommended upper limit may be of concern to individuals on a sodium restricted diet.

	OTHER SUBSTANCES OF INTEREST - Collected from wells and treatment plant										
Substance (with units)	Year Sampled	Compliance Achieved	MCLG	Limit	Highest Result	Comments					
Alkalinity (ppm)	2023	NA	NA	NA	180						
Calcium (ppm)	2023	NA	NA	NA	67.8						
Hardness (ppm)	2023	NA	NA	NA	345						
Magnesium (ppm)	2023	NA	NA	NA	42.7						
Sodium (ppm)	2023	NA	NA	NA	12.5	1					
Xylene (ppm)	2022	NA	NA	NA	5.89						

1 - For healthy individuals, the sodium intake from water is not important because a much greater intake of sodium takes place from salt in the diet. However, sodium levels above the recommended upper limit may be of concern to individuals on a sodium restricted diet.

	RADIOACTIVE CONTAMINANTS - Collected at the Treatment Plant											
Substance (with units)	Year Sampled	MCLG	MCL	Highest Result	Exceeded Standard MCL	Likely Source of Contaminant						
Radium 226/228 (pCi/I)	2023	0	5	1.5	No	Erosion of natural deposits.						
Gross Alpha Particle Activity (pCi/l)	2023	NA	NA	10.8	NA	Erosion of natural deposits.						
Gross Alpha, Excl. Radon & Uranium (pCi/I)	2023	0	15	10.8	No	Erosion of natural deposits.						
Radium-228 (pCi/l)	2023	0	5	1.5	No	Erosion of natural deposits.						

#### **PFAS Monitoring**

PFAS are not regulated in Missouri. In 2023, U.S. EPA proposed drinking water standards for six PFAS chemicals – PFOA (4 ppt), PFOS (4 ppt) and GenX, PFBS, PFNA, and PFHxS as a group using a Hazard Index of 1. For more information on the proposed PFAS drinking water standards, please visit <a href="https://www.epa.gov/pfas.">https://www.epa.gov/pfas.</a>

PFAS chemicals are unique, so two PFAS chemicals at the same level typically do not present the same risk. Therefore, you should not compare the results for one PFAS chemical against the results of another.

UNREGULATED PERFLUORINATED COMPOUNDS (Tested 2021)					
Parameter	Year Sampled	Units	Average Result	Range Detected	Typical Source
Perfluorooctanesulfonic Acid (PFOS)	2021	ppt	3.15	3.0 - 3.3	Manufactured chemical(s);used in household goods for stain, grease, heat, and water resistance.
Perfluorobutane sulfonate (PFBS)	2021	ppt	3.15	3.0 - 3.3	

The detection for PFOS/PFBS occurred at TA-61 location. This source water well has been taken out of potable water use per Ft. Leonard Wood direction. Additional research and determination is ongoing for this site. All other locations were non-detect.



- 1,1,1-Trichloroethane
- 1,1,2-Trichloroethane
- 1,1-Dichloroethene
- 1,2,4-Trichlorobenzene
- 1,2-Dibromo-3-chloropropane
- 1,2-Dibromoethane (EDB)
- 1,2-Dichlorobenzene
- 1,2-Dichloroethane
- 1,2-Dichloropropane
- 1,4-Dichlorobenzene
- 2,4,5-T
- 2,4,5-TP (Silvex)
- 2,4-DB
- 3,5-Dichlorobenzoic Acid
- 3-Hydroxycarbofuran Acifluorfen Alachlor
- Aldicarb
- Aldicarb Sulfone Aldicarb Sulfoxide
   Aluminum Total
- Antimony Total Arochlor-1016
- Arochlor-1221 Arochlor-1232

Arochlor-1242

- Arochlor-1248 Arochlor-1254
   Arochlor-1260 Arsenic Total
- Barium Total Bentazon
- Benzene
- Benzo(a)pyrene Beryllium Total
  - Boron Total Bromoform Cadmium
  - Total Carbaryl (Sevin) Carbofuran
- Carbon tetrachloride Chlorobenzene Chromium - Total
- cis-1,2-Dichloroethene Cobalt -Total
- Cyanide, Total
- Dacthal
- Dalapon
- Di(2-ethylhexyl)adipate Di(2ethylhexyl)phthalate
- Dicamba
- Dichloroprop
- Dinoseb
- Diquat

#### Endothall

- Endrin
- Ethyl Benzene
- Gamma-BHC (Lindane) Glyphosate
- Heptachlor
- Heptachlor epoxide
   Hexachlorobenzene
- Hexachlorocyclopentadiene Iron Total
- Mercury Total
- Methiocarb
- Methomyl
- Methoxychlor
- Methyl tert-Butyl ether (MTBE)
   Methylene chloride
- Molybdenum Total Monobromoacetic Acid Nickel -Total
- Oxamyl (Vydate) Pentachlorophenol Perchlorate
- Picloram

- Silver Total
- Simazine (Princep)
- Styrene
- Technical Chlordane
   Tetrachloroethene (PCE)
- Thallium Total
- Toluene
- Total PCBs
- Toxaphene
- trans-1,2-Dichloroethene Trichloroethene (TCE)
- Vinyl chloride



### **About Us**

**American Water (NYSE: AWK)** is the largest regulated water and wastewater utility company in the United States. With a history dating back to 1886, We Keep Life Flowing<sup>®</sup> by providing safe, clean, reliable and affordable drinking water and wastewater services to more than 14 million people with regulated operations in 14 states and on 18 military installations. American Water's 6,500 talented professionals leverage their significant expertise and the company's national size and scale to achieve excellent outcomes for the benefit of customers, employees, investors and other stakeholders.

**American Water's Military Services Group**, a subsidiary of American Water, owns, operates and maintains water and/or wastewater assets at 18 military installations. For more information, visit amwater.com/militaryservices.



#### MILITARY SERVICES SITE LOCATIONS

ALABAMA Fort Novosel

CALIFORNIA Vandenberg Space Force Base

FLORIDA Naval Station Mayport

ILLINOIS Scott Air Force Base

KANSAS Fort Leavenworth

**LOUISIANA** Fort Johnson

MARYLAND Fort Meade

MISSOURI Fort Leonard Wood

**NEW JERSEY** Picatinny Arsenal

**NEW YORK** U.S. Army Garrison West Point

**OHIO** Wright-Patterson Air Force Base

**OKLAHOMA** Fort Sill

**TEXAS** Fort Cavazos Joint Base San Antonio

**UTAH** Hill Air Force Base

VIRGINIA Fort Walker Fort Belvoir

WASHINGTON Joint Base Lewis-McChord

### How to Contact Us

If you have any questions about this report, your drinking water, or service, please contact American Water- Military Services Group Ft. Leonard Wood Monday to Friday, 7:30 a.m. to 4:00 p.m. at 573-586-4503.



### WATER INFORMATION SOURCES

Missouri Department of Natural Resources (MODNR) www.dnr.mo.gov

American Water www.amwater.com

United States Environmental Protection Agency (USEPA): www.epa.gov/safewater

Safe Drinking Water Hotline: (800) 426-4791

Centers for Disease Control and Prevention: <u>www.cdc.gov</u>

American Water Works Association: www.awwa.org

Water Quality Association: www.wqa.org

National Library of Medicine/National Institute of Health: www.nlm.nih.gov/medlineplus/drinkingwater.html This report contains important information about your drinking water. Translate it, or speak with someone who understands it.

Este informe contiene información importante sobre su agua potable. Tradúzcalo o hable con alguien que lo entienda bien.

Ntawm no yog daim ntawv tshaj qhia uas muaj cov ntaub ntawv tseem ceeb hais txog koj cov dej haus. Txhais nws, los sis tham nrog ib tus neeg uas nkag siab txog nws.

這是關於您的水質的十分重要的資訊。翻譯此資訊或和了解此資訊的人通話。

इस रिपोर्ट में आपके पीने के पानी के बारे में महत्वपूर्ण जानकारी है। इसका अनुवाद करें, या इसे समझने वाले किसी व्यक्ति से बात करें।

Этот отчет содержит важную информацию о Вашей питьевой воде. Переведите его или обратитесь к кому-либо, кто понимает ее.

Ang ulat na ito ay may taglay na mahalagang impormasyon tungkol sa inyong inuming tubig. Isalin ito sa ibang wika, o makipag-usap sa isang tao na naiintindihan ito.

Đây là thông tin rất quan trọng về chất lượng nước của quý vị. Xin quý vị dịch ra hoặc nhờ ai đó có thể hiểu được thông tin này.